Approximate Nearest Neighbors Low Dimensions

Overview

- 1. Introduction
- 2. ANN with quadtree (bounded spread)
- 3. Why low-quality approximation helps for unbounded spread
- (4. Low-quality approximation)


Many Applications

- Pattern recognition in particular for optical character recognition
- Statistical classification see k-nearest neighbor algorithm
- Computer vision
- Computational geometry see Closest pair of points problem
- Databases e.g. content-based image retrieval
- Coding theory see maximum likelihood decoding
- Data compression see MPEG-2 standard
- Robotic sensing^[2]
- Recommendation systems, e.g. see Collaborative filtering
- Internet marketing see contextual advertising and behavioral targeting
- DNA sequencing
- Spell checking suggesting correct spelling
- Plagiarism detection
- Similarity scores for predicting career paths of professional athletes.
- Cluster analysis assignment of a set of observations into subsets (called clusters) so that observations in the same cluster are similar in some sense, usually based on Euclidean distance
- Chemical similarity
- Sampling-based motion planning

https://en.wikipedia.org/wiki/ Nearest_neighbor_search


Problem statement

Preprocess set *P* of *n* points in \mathbb{R}^d such that given a query point q, we can find the closest point in P to q quickly.



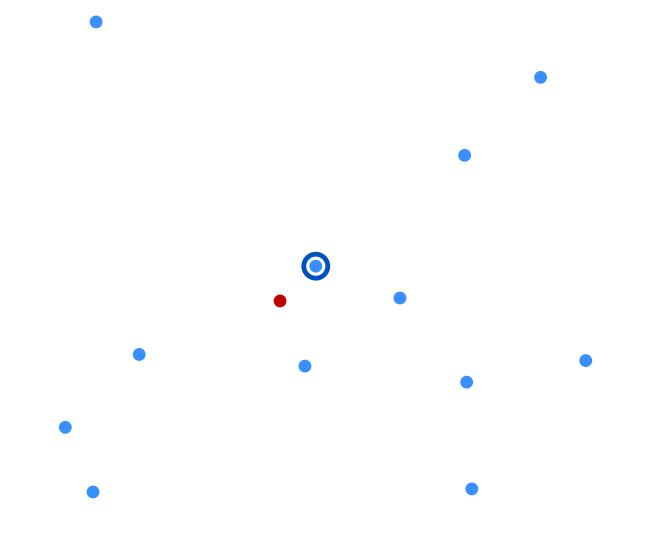
Problem statement

Preprocess set *P* of *n* points in \mathbb{R}^d such that given a query point q, we can find the closest point in P to q quickly.



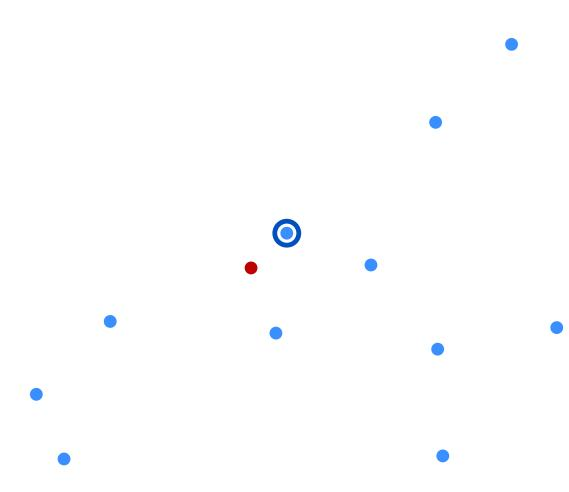
Problem statement

Preprocess set *P* of *n* points in \mathbb{R}^d such that given a query point q, we can find the closest point in P to q quickly.



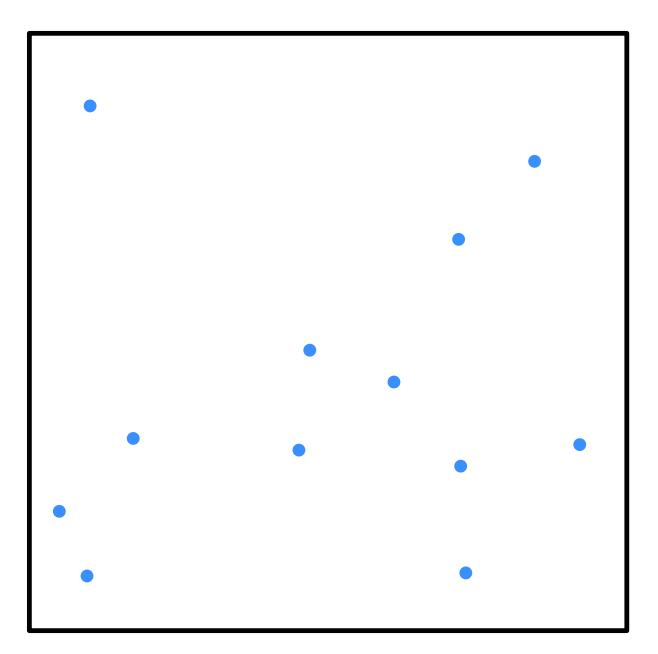
Problem statement

Preprocess set *P* of *n* points in \mathbb{R}^d such that given a query point q, we can find the closest point in P to q quickly.

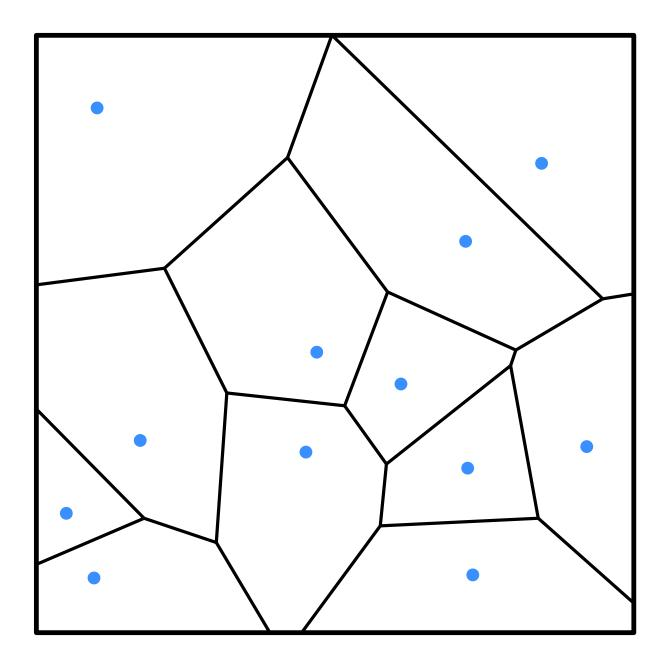


notation:

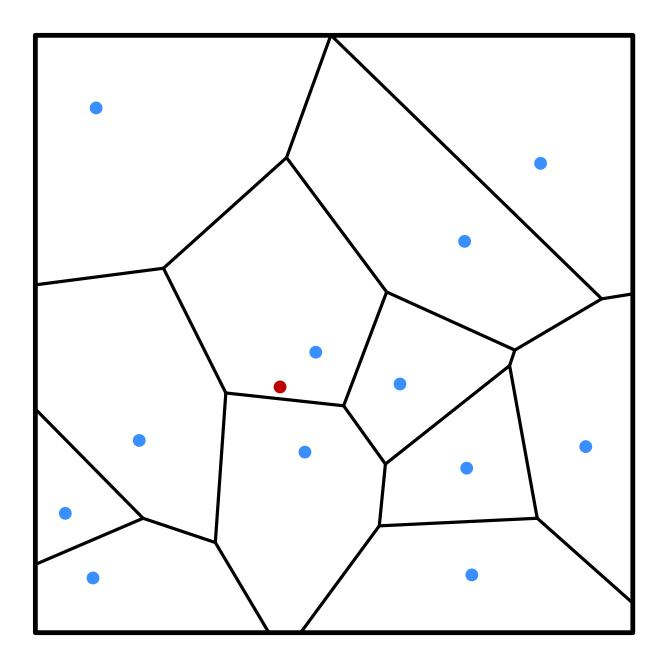
Nearest neighbor of q: nn(q) = nn(q, P)d(q, P) = ||q - nn(q)||



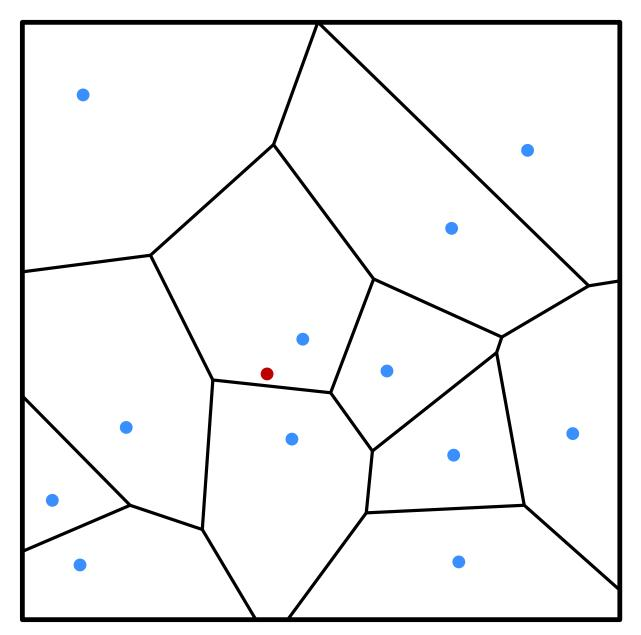
Voronoi diagram



Voronoi diagram

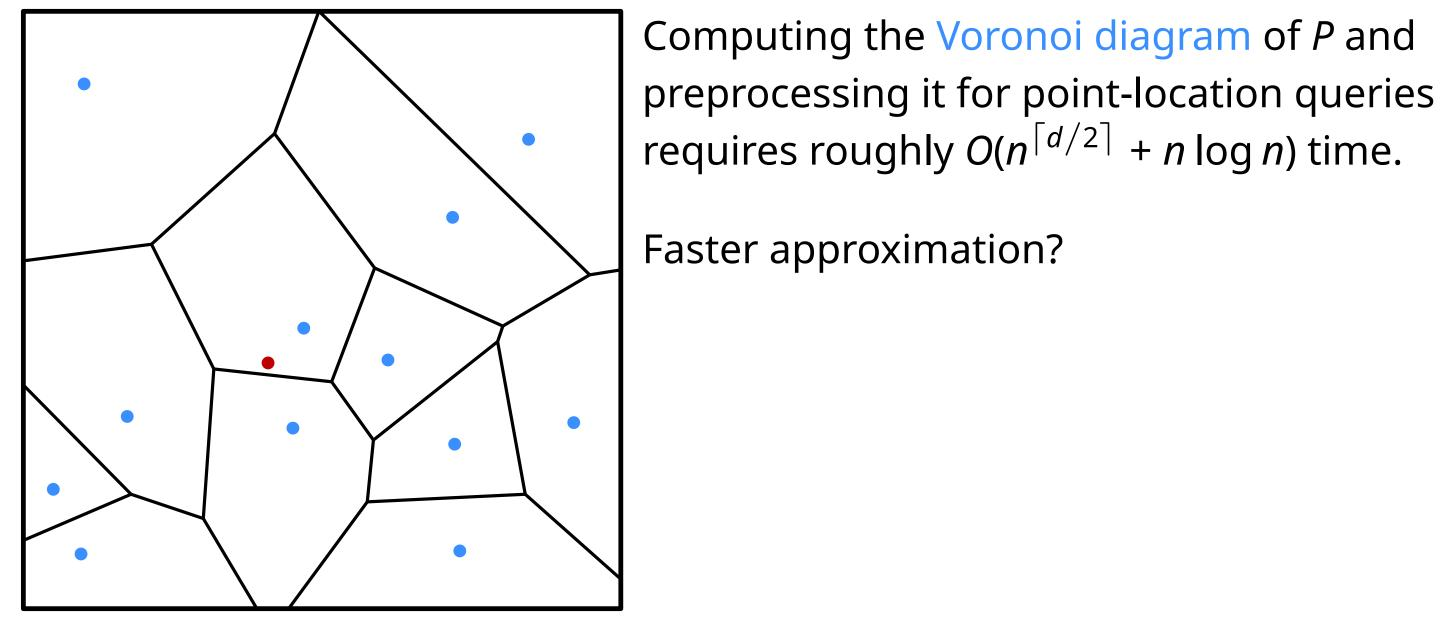


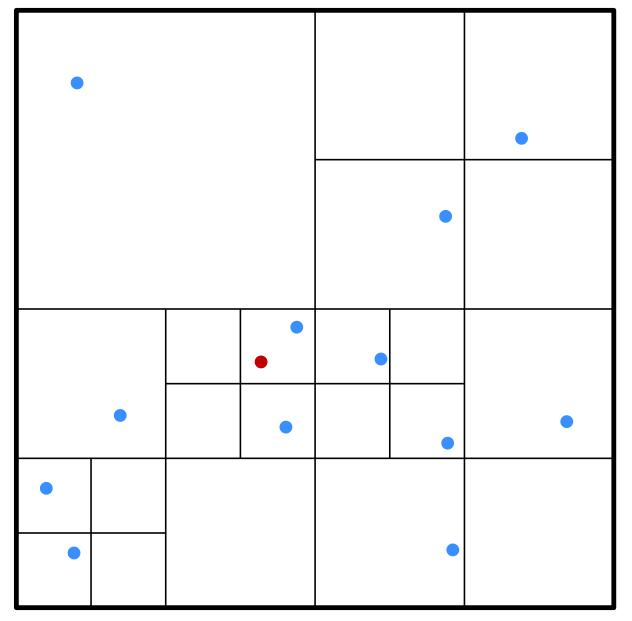
Voronoi diagram



Computing the Voronoi diagram of *P* and preprocessing it for point-location queries requires roughly $O(n^{\lceil d/2 \rceil} + n \log n)$ time.

Voronoi diagram





Computing the Voronoi diagram of *P* and preprocessing it for point-location queries requires roughly $O(n^{\lceil d/2 \rceil} + n \log n)$ time.

Faster approximation?

How about quadtrees?

 $s \in P$ is a (1 + ε)-approximate nearest neighbor (ANN) of qif $||q - s|| \leq (1 + \varepsilon)d(q, P)$.

 $s \in P$ is a (1 + ε)-approximate nearest neighbor (ANN) of qif $||q - s|| \leq (1 + \varepsilon)d(q, P)$.

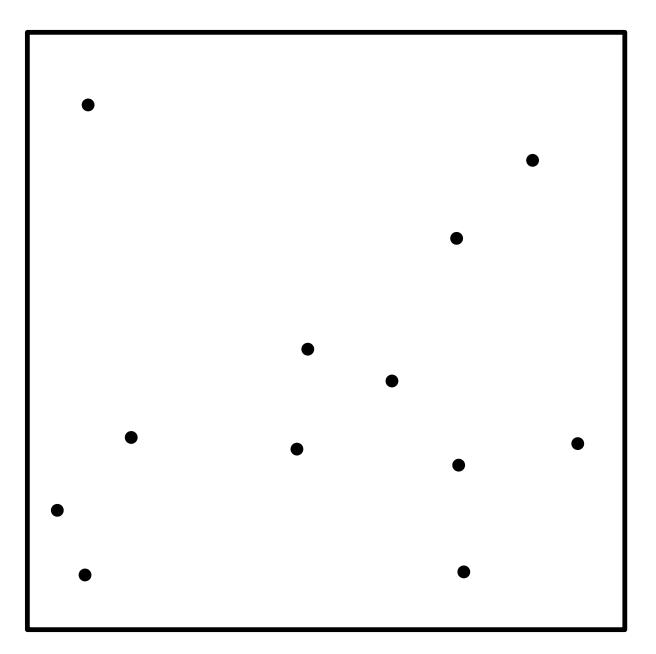
Spread: $\Phi(P) = \frac{\max_{p,q \in P} ||p-q||}{\min_{p,q \in P, p=q} ||p-q||}$

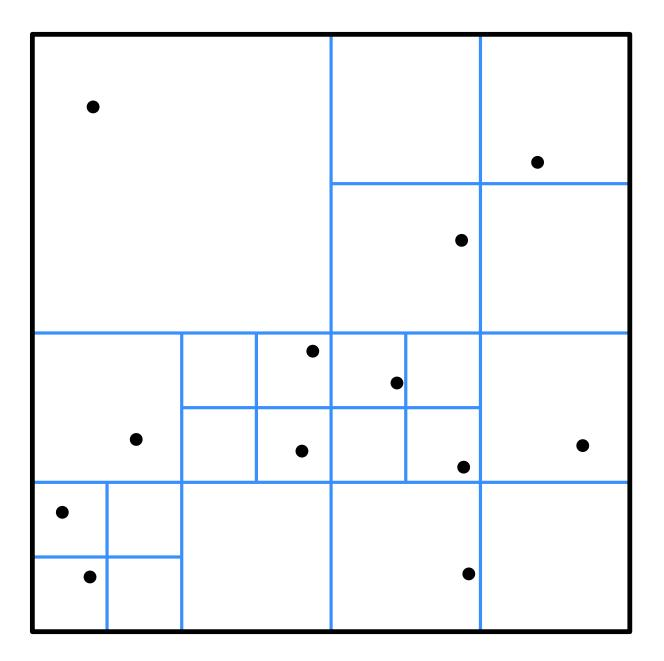
 $s \in P$ is a (1 + ε)-approximate nearest neighbor (ANN) of qif $||q-s|| \leq (1+\varepsilon)d(q, P)$.

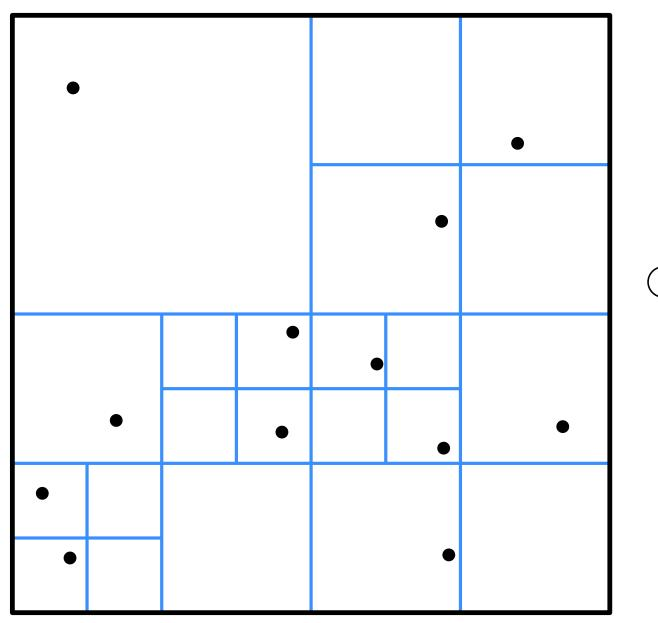
Spread:
$$\Phi(P) = \frac{\max_{p,q \in P} ||p-q||}{\min_{p,q \in P, p \neq q} ||p-q||}$$

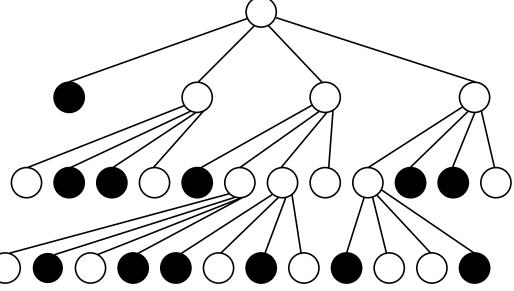
Setting:

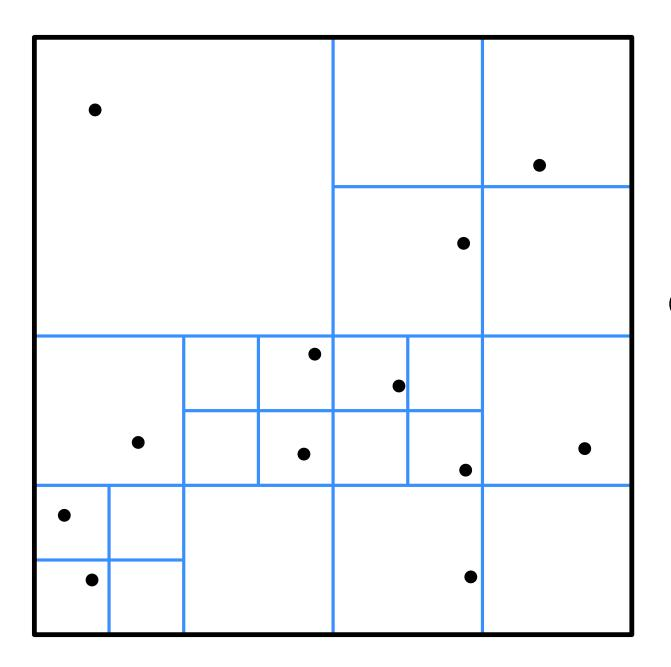
- $P \subset [0, 1]^d$, diameter(P) = $\Omega(1)$, $\Phi(P) = O(n^c)$, for constant c.
- \mathcal{T} : quadtree of *P*
- $\operatorname{rep}_u \in P$: representative of node $u \in \mathcal{T}$
- $\varepsilon > 0$
- query point q

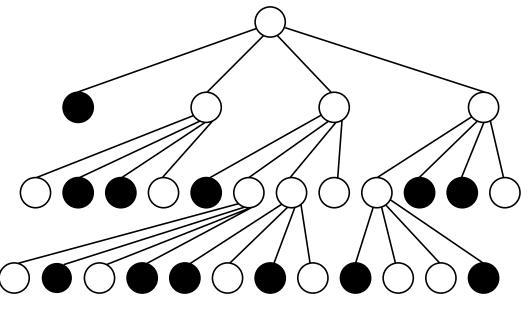






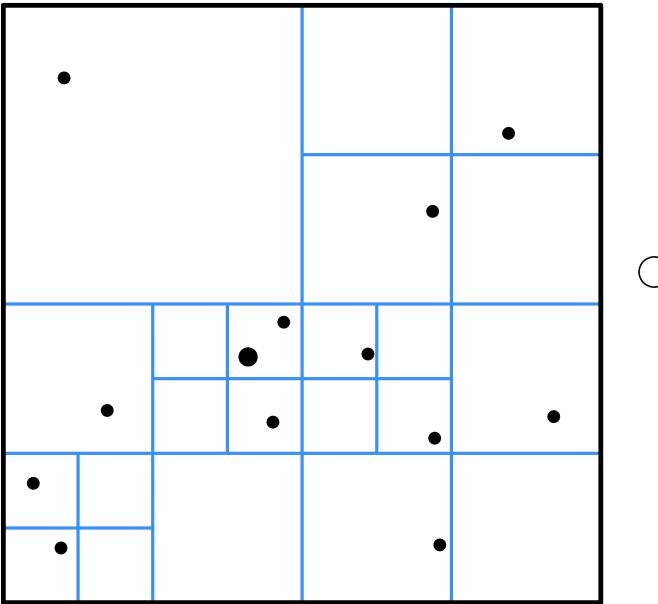


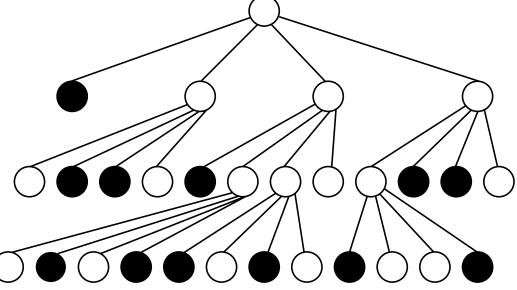


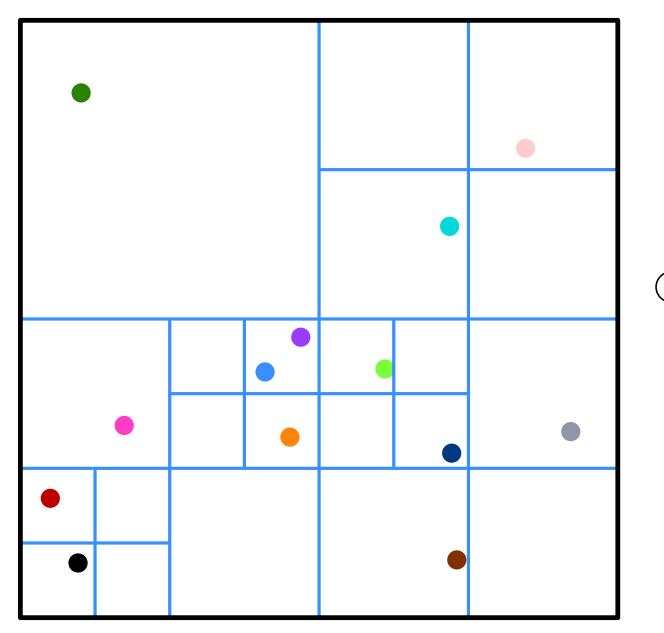


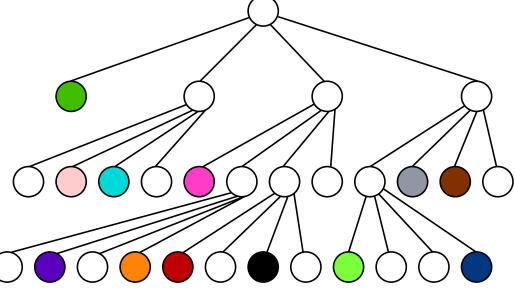
Questions:

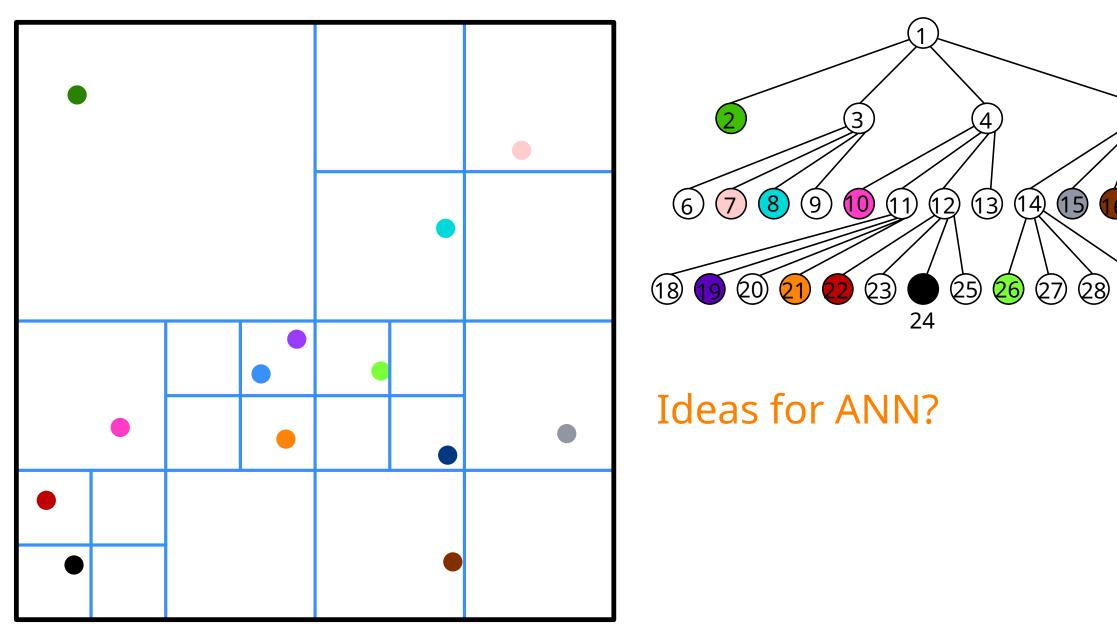
How long does point location take in a quadtree? How long in a compressed quadtree?

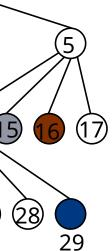












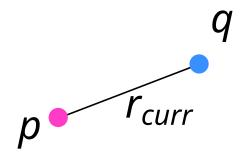
Algorithm ideas

recursive: start at root (like point location).

Algorithm ideas

recursive: start at root (like point location).

maintain best candidate p for nearest neighbor and distance $r_{curr} = d(q, p)$

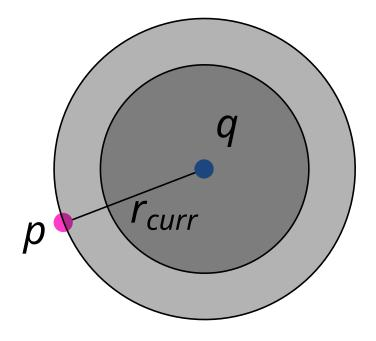


Algorithm ideas

recursive: start at root (like point location).

maintain best candidate p for nearest neighbor and distance $r_{curr} = d(q, p)$

only recurse on nodes/squares that could decrease distance significantly

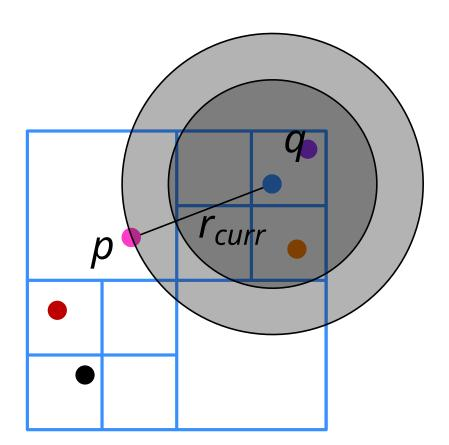


Algorithm ideas

recursive: start at root (like point location).

maintain best candidate p for nearest neighbor and distance $r_{curr} = d(q, p)$

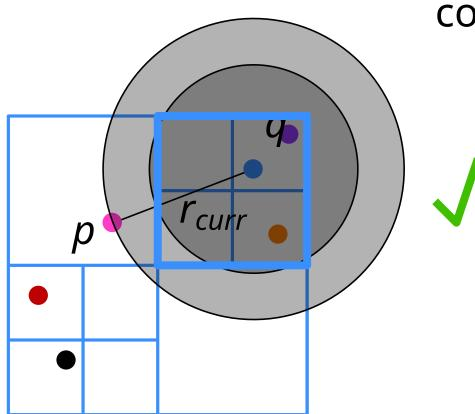
only recurse on nodes/squares that could decrease distance significantly



Algorithm ideas

recursive: start at root (like point location).

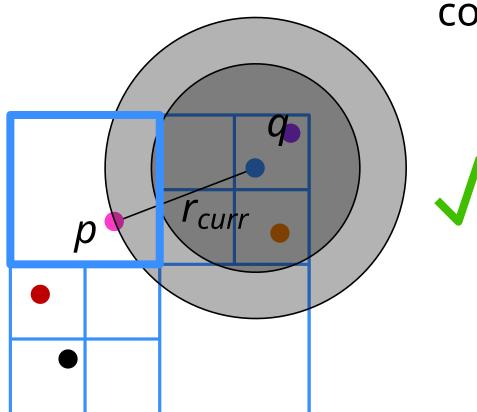
maintain best candidate p for nearest neighbor and distance $r_{curr} = d(q, p)$ only recurse on nodes/squares that could decrease distance significantly



Algorithm ideas

recursive: start at root (like point location).

maintain best candidate p for nearest neighbor and distance $r_{curr} = d(q, p)$ only recurse on nodes/squares that could decrease distance significantly

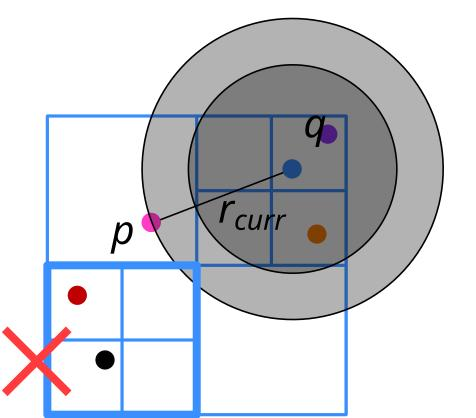


Algorithm ideas

recursive: start at root (like point location).

maintain best candidate p for nearest neighbor and distance $r_{curr} = d(q, p)$

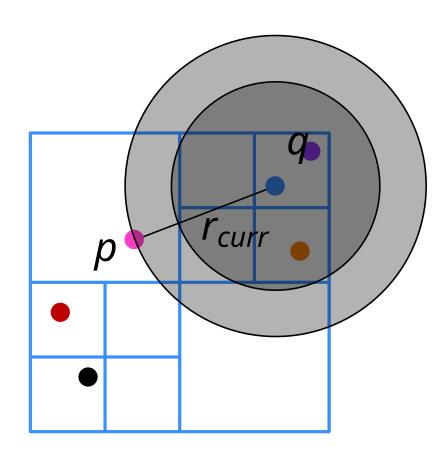
only recurse on nodes/squares that could decrease distance significantly



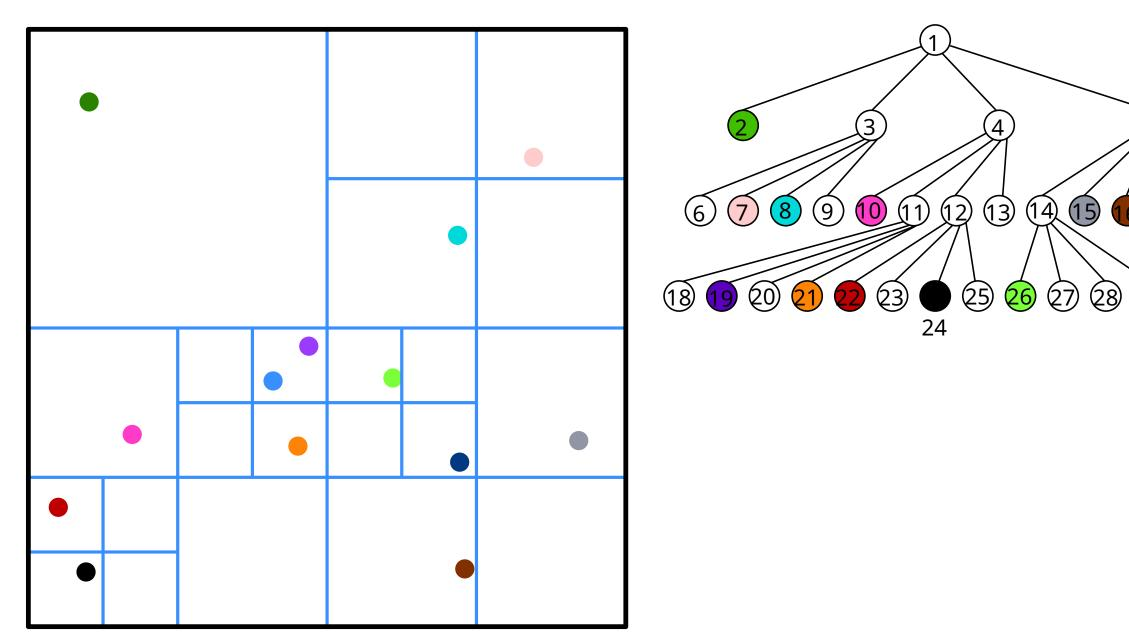
Algorithm ideas

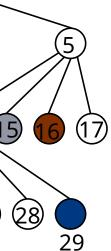
recursive: start at root (like point location).

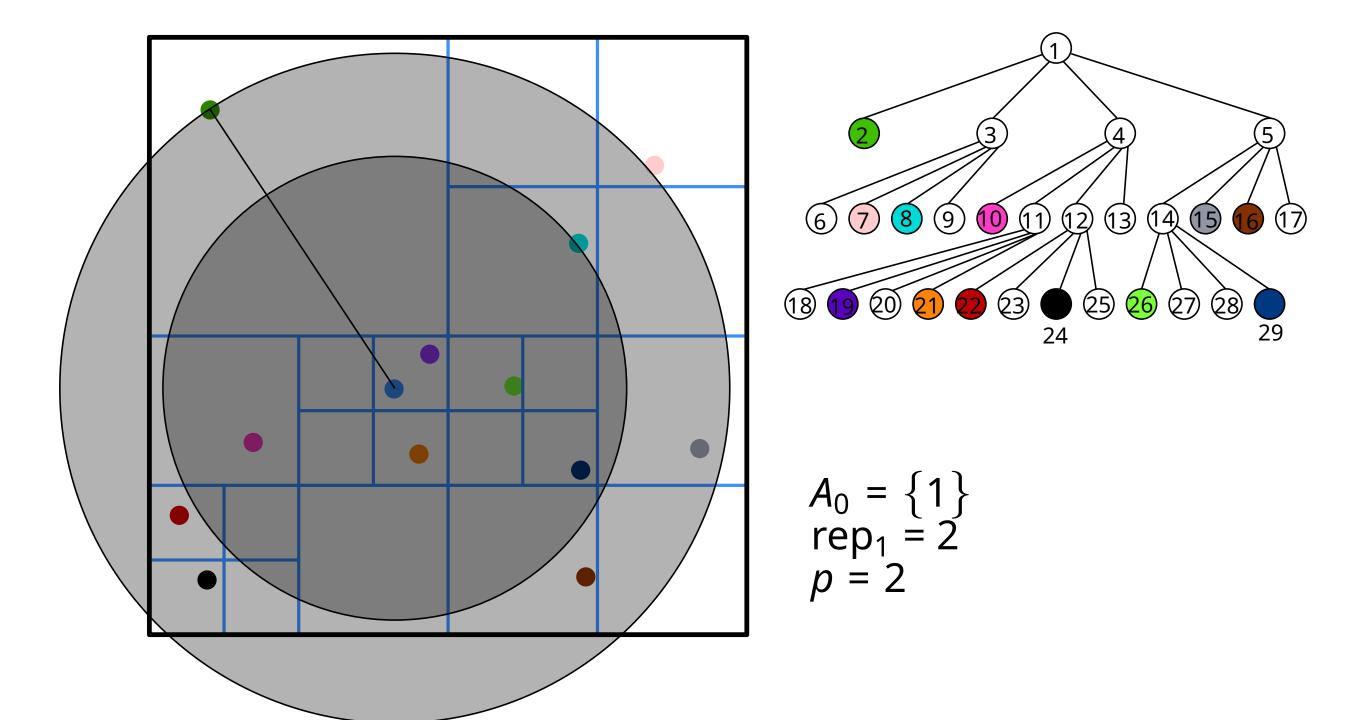
maintain best candidate p for nearest neighbor and distance $r_{curr} = d(q, p)$ only recurse on nodes/squares that could decrease distance significantly

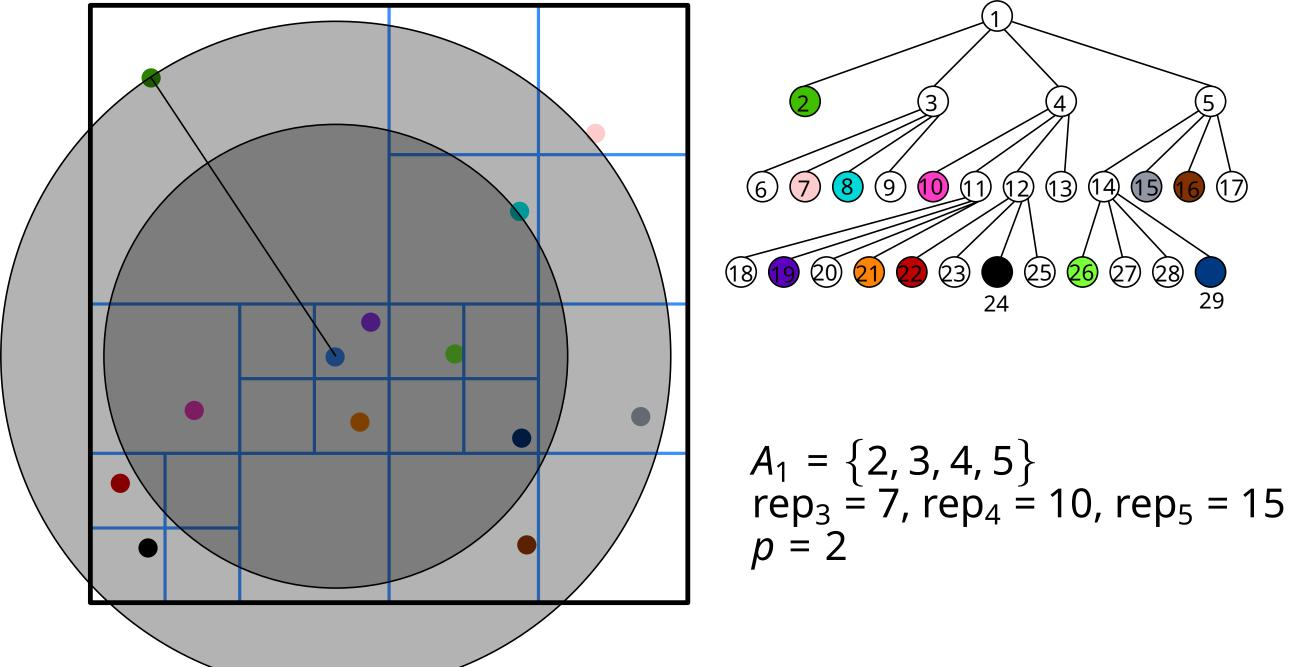


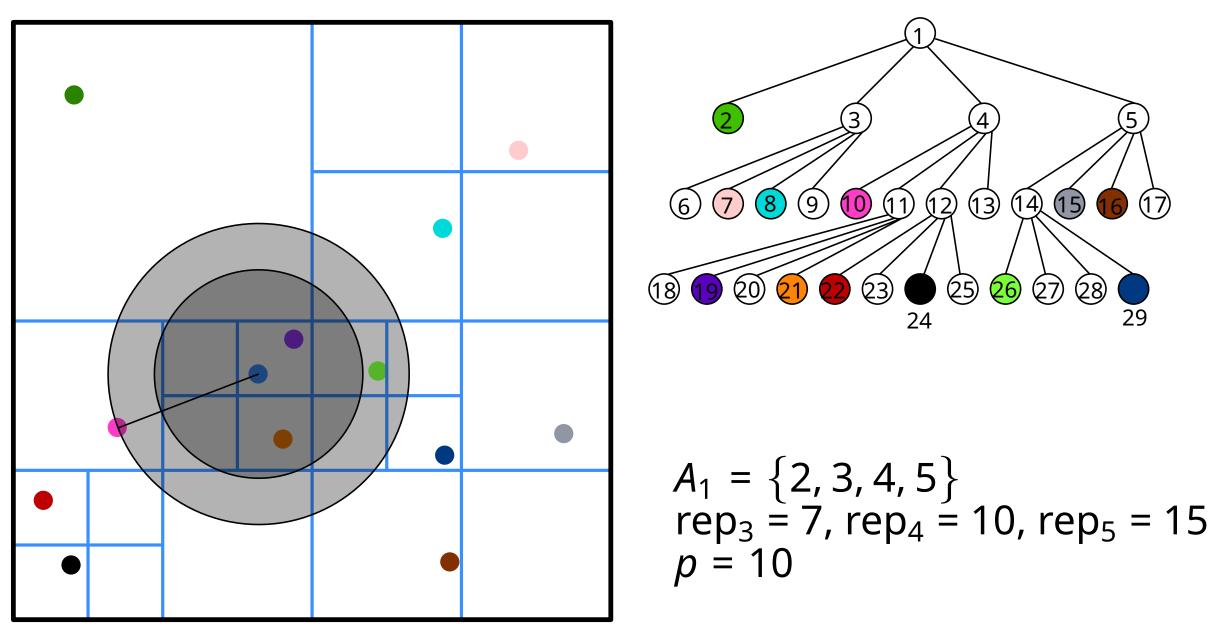
could contain $s \in P$ with $||q - s|| < (1 - \varepsilon/2)r_{curr}$ ignore cell w if $||q - \operatorname{rep}_w|| - diam(\Box_w) > (1 - \varepsilon/2)r_{curr}$

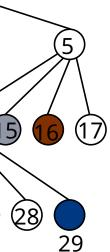


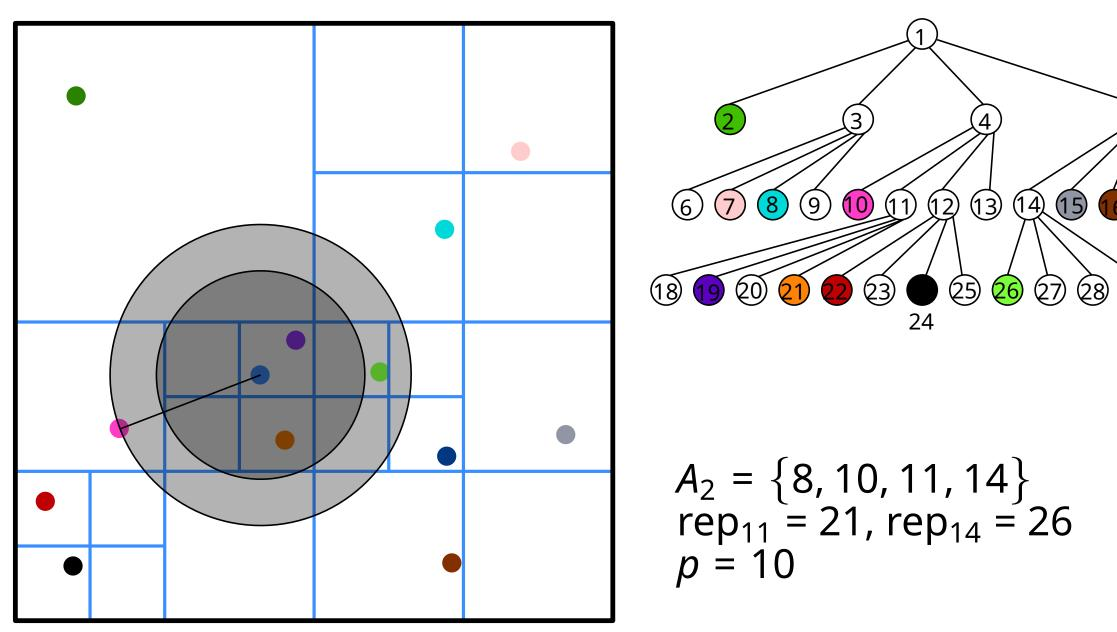


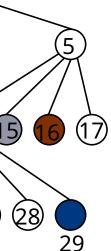


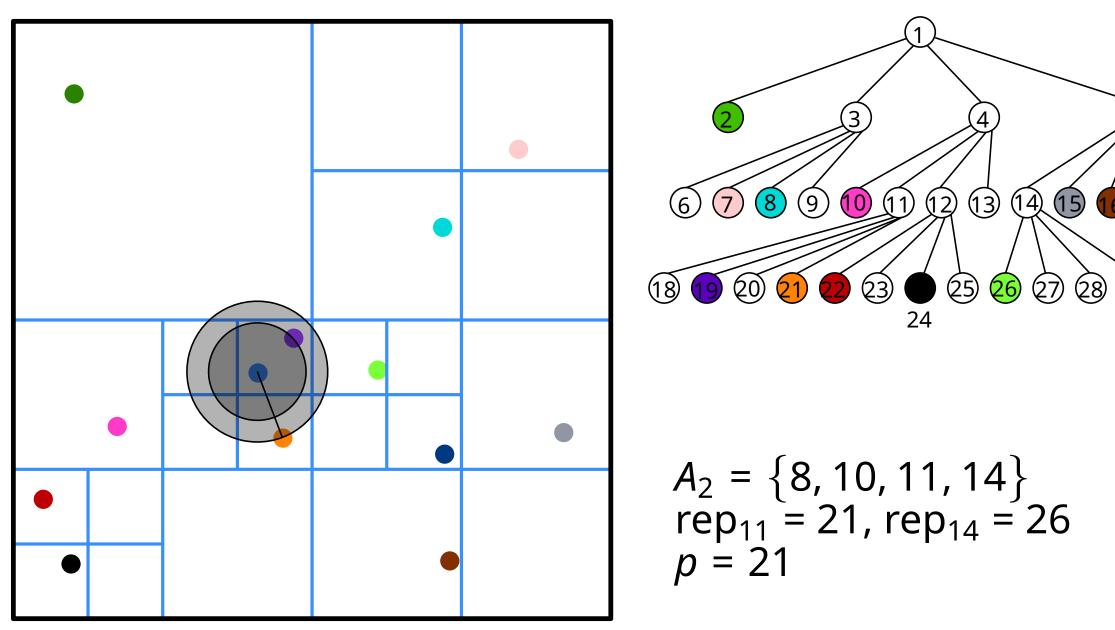





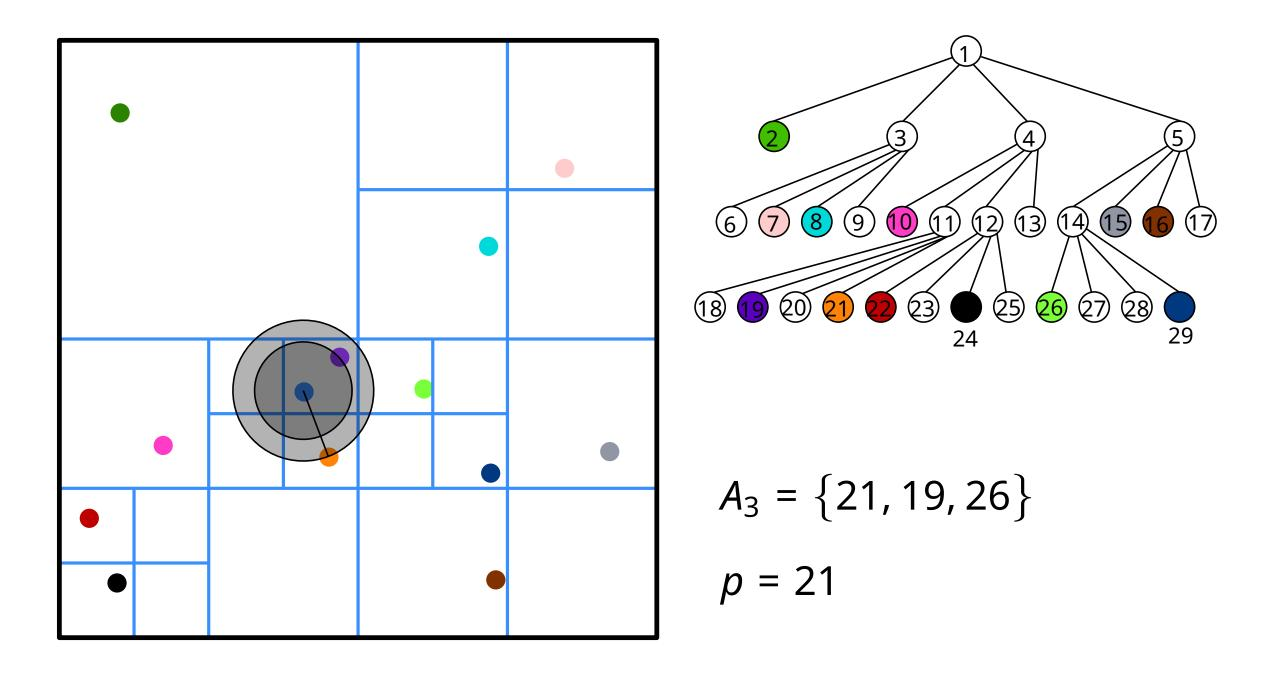


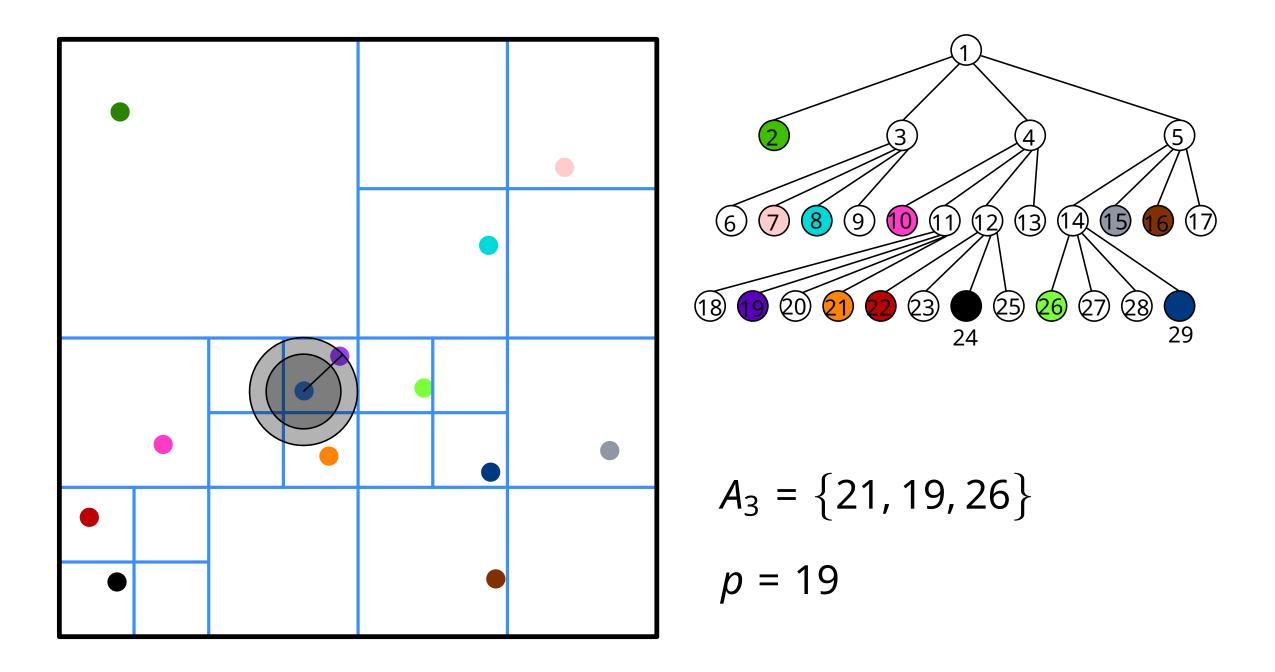


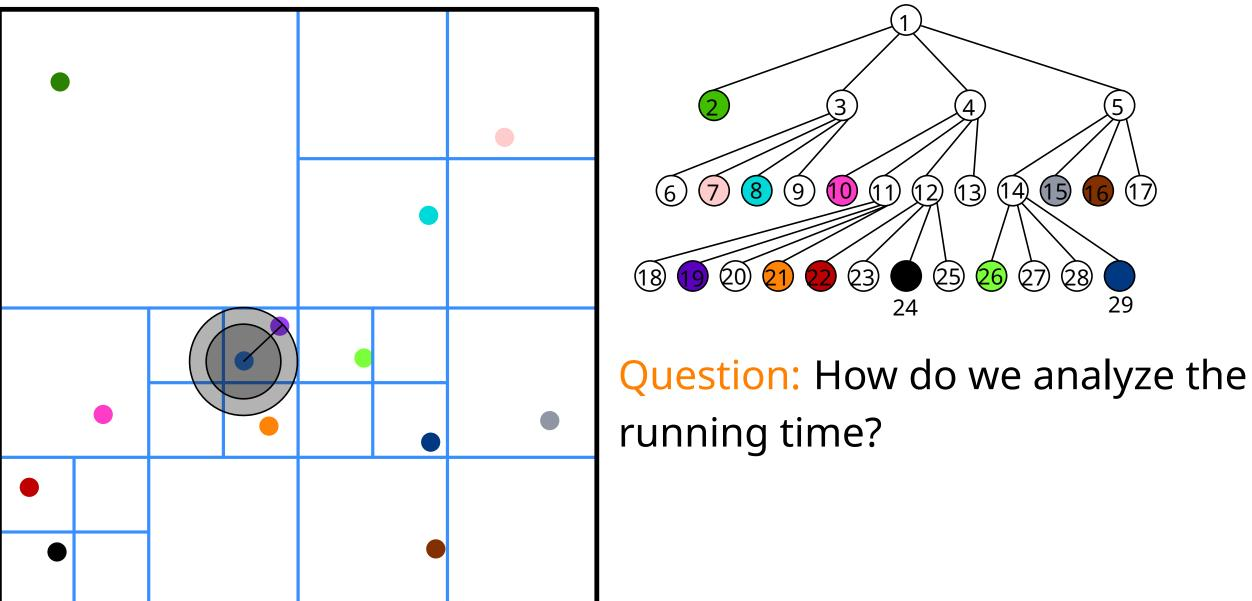








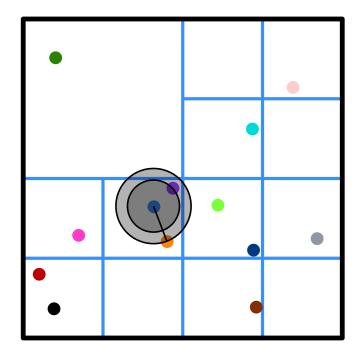




Running time main ideas

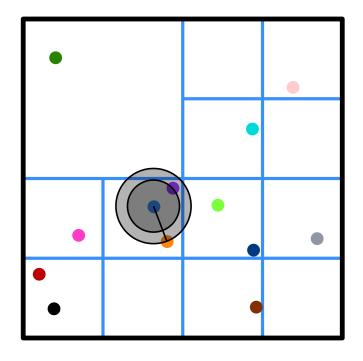
Running time main ideas

1. as long as cells > d(q, P) only O(1) cells per level



Running time main ideas

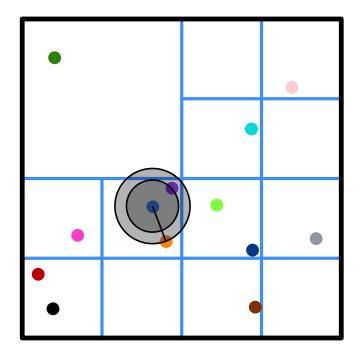
1. as long as cells > d(q, P) only O(1) cells per level # such cells = $O(\text{height}) = O(\log \Phi(P))$

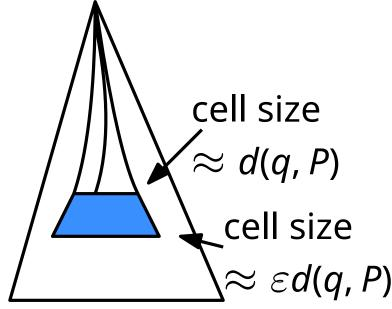


main ideas Running time

1. as long as cells > d(q, P) only O(1) cells per level # such cells = $O(\text{height}) = O(\log \Phi(P))$

2. ends when cells have size $\varepsilon d(q, P)$




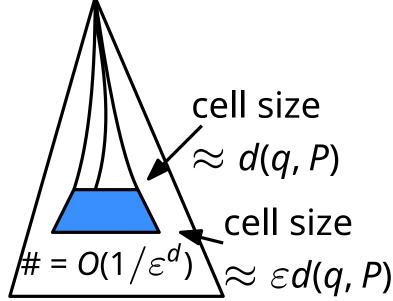


Running time main ideas

1. as long as cells > d(q, P) only O(1) cells per level # such cells = $O(\text{height}) = O(\log \Phi(P))$

2. ends when cells have size $\varepsilon d(q, P)$ # cells in last levels = $O(1/\varepsilon^d)$





Running time

r := d(q, P)

Claim: node w with square σ with diam(σ) < ($\varepsilon/4$)r is not further considered

Running time

r := d(q, P)

Claim: node w with square σ with diam(σ) < ($\varepsilon/4$)r is not further considered $\|q - rep_w\| - diam(\sigma_w) \geq \|q - rep_w\| - (\varepsilon/4)r$

Running time

r := d(q, P)Claim: node w with square σ with diam(σ) < ($\varepsilon/4$)r is not further considered $\|q - rep_w\| - diam(\sigma_w) \geq \|q - rep_w\| - (\varepsilon/4)r$ $\geq r_{curr} - (\varepsilon/4)r_{curr} \geq (1 - \varepsilon/4)r_{curr}$

Running time

r := d(q, P)Claim: node w with square σ with diam(σ) < ($\varepsilon/4$)r is not further considered $\|q - rep_w\| - diam(\sigma_w) \geq \|q - rep_w\| - (\varepsilon/4)r$ $\geq r_{curr} - (\varepsilon/4)r_{curr} \geq (1 - \varepsilon/4)r_{curr}$

side length at depth *i*: 2^{-i}

Running time

r := d(q, P)Claim: node w with square σ with diam(σ) < ($\varepsilon/4$)r is not further considered $\|q - rep_w\| - diam(\sigma_w) \geq \|q - rep_w\| - (\varepsilon/4)r$ $\geq r_{curr} - (\varepsilon/4)r_{curr} \geq (1 - \varepsilon/4)r_{curr}$

side length at depth *i*: 2^{-i}

diameter at depth *i*: $\sqrt{d}2^{-i}$

Running time

r := d(q, P)Claim: node w with square σ with diam(σ) < ($\varepsilon/4$)r is not further considered $\|q - rep_w\| - diam(\sigma_w) \geq \|q - rep_w\| - (\varepsilon/4)r$ $\geq r_{curr} - (\varepsilon/4)r_{curr} \geq (1 - \varepsilon/4)r_{curr}$

side length at depth *i*: 2^{-i}

diameter at depth *i*: $\sqrt{d}2^{-i} \geq (\varepsilon/4)r$

Running time

r := d(q, P)Claim: node w with square σ with diam(σ) < ($\varepsilon/4$)r is not further considered $\|q - rep_w\| - diam(\sigma_w) \geq \|q - rep_w\| - (\varepsilon/4)r$ $\geq r_{curr} - (\varepsilon/4)r_{curr} \geq (1 - \varepsilon/4)r_{curr}$

side length at depth *i*: 2^{-i}

diameter at depth *i*: $\sqrt{d}2^{-i} \geq (\varepsilon/4)r$

only levels with $i \leq -\lceil \log((\varepsilon/4)r)/\sqrt{d} \rceil$ considered

Running time

• only levels with $i \leq \left[-\log((\varepsilon/4)r)/\sqrt{d}\right] \leq -\left[\log((\varepsilon/4)r)\right] =: h \text{ considered}$

Running time

• only levels with $i \leq \left[-\log((\varepsilon/4)r)/\sqrt{d}\right] \leq -\left[\log((\varepsilon/4)r)\right] =: h \text{ considered}$

Let *u* be node of depth *i* containing *nn*(*q*)

Running time

• only levels with $i \leq \left[-\log((\varepsilon/4)r)/\sqrt{d}\right] \leq -\left[\log((\varepsilon/4)r)\right] =: h \text{ considered}$

Let *u* be node of depth *i* containing *nn*(*q*)

 $\ell_i := d(q, rep_u) \leq diam_u + r \Rightarrow after iteration i: r_{curr} \leq diam_u + r = r + \sqrt{d2^{-i}}$

Running time

• only levels with $i \leq \left[-\log((\varepsilon/4)r)/\sqrt{d}\right] \leq -\left[\log((\varepsilon/4)r)\right] =: h \text{ considered}$

Let *u* be node of depth *i* containing *nn*(*q*)

 $\ell_i := d(q, rep_u) \leq diam_u + r \Rightarrow after iteration i: r_{curr} \leq diam_u + r = r + \sqrt{d2^{-i}}$

iteration *i* + 1: only cells at distance $r_{curr} \leq \ell_i$ to *q* considered.

Running time

• only levels with $i \leq \left[-\log((\varepsilon/4)r)/\sqrt{d}\right] \leq -\left[\log((\varepsilon/4)r)\right] =: h \text{ considered}$

Let *u* be node of depth *i* containing *nn*(*q*)

 $\ell_i := d(q, rep_u) \leq diam_u + r \Rightarrow after iteration i: r_{curr} \leq diam_u + r = r + \sqrt{d2^{-i}}$

iteration *i* + 1: only cells at distance $r_{curr} \leq \ell_i$ to *q* considered.

How many? (upper bound)

Running time

• only levels with $i \leq \left[-\log((\varepsilon/4)r)/\sqrt{d}\right] \leq -\left[\log((\varepsilon/4)r)\right] =: h \text{ considered}$

Let *u* be node of depth *i* containing *nn*(*q*)

 $\ell_i := d(q, rep_u) \leq diam_u + r \Rightarrow after iteration i: r_{curr} \leq diam_u + r = r + \sqrt{d2^{-i}}$

iteration *i* + 1: only cells at distance $r_{curr} \leq \ell_i$ to *q* considered.

How many? (upper bound)

at most $n_i = \left(2\left\lceil \frac{\ell_i}{2^{-i-1}}\right\rceil\right)^a$

Running time

• only levels with $i \leq \left[-\log((\varepsilon/4)r)/\sqrt{d}\right] \leq -\left[\log((\varepsilon/4)r)\right] =: h \text{ considered}$

Let *u* be node of depth *i* containing *nn*(*q*)

 $\ell_i := d(q, rep_u) \leq diam_u + r \Rightarrow after iteration i: r_{curr} \leq diam_u + r = r + \sqrt{d2^{-i}}$

iteration *i* + 1: only cells at distance $r_{curr} \leq \ell_i$ to *q* considered.

How many? (upper bound)

at most
$$n_i = \left(2\left\lceil \frac{\ell_i}{2^{-i-1}}\right\rceil\right)^d = O\left(\left(1 + \frac{r+\sqrt{d}2^{-i}}{2^{-i-1}}\right)^d\right)$$

Running time

• only levels with $i \leq \left[-\log((\varepsilon/4)r)/\sqrt{d}\right] \leq -\left[\log((\varepsilon/4)r)\right] =: h \text{ considered}$

Let *u* be node of depth *i* containing *nn*(*q*)

 $\ell_i := d(q, rep_u) \leq diam_u + r \Rightarrow after iteration i: r_{curr} \leq diam_u + r = r + \sqrt{d2^{-i}}$

iteration *i* + 1: only cells at distance $r_{curr} \leq \ell_i$ to *q* considered.

How many? (upper bound)

at most
$$n_i = \left(2\left\lceil \frac{\ell_i}{2^{-i-1}} \right\rceil\right)^d = O\left(\left(1 + \frac{r + \sqrt{d}2^{-i}}{2^{-i-1}}\right)^d\right)$$
$$= O\left(1 + \left(2^i r\right)^d\right)$$

Running time

- only levels with $i \leq \left[-\log((\varepsilon/4)r)/\sqrt{d}\right] \leq -\left[\log((\varepsilon/4)r)\right] =: h \text{ considered}$
- cells further considered at depth *i*: $n_i = O\left(1 + (2^i r)^d\right)$

Running time

- only levels with $i \leq \left[-\log((\varepsilon/4)r)/\sqrt{d}\right] \leq -\left[\log((\varepsilon/4)r)\right] =: h \text{ considered}$
- cells further considered at depth *i*: $n_i = O\left(1 + (2^i r)^d\right)$

$$\sum_{i=0}^{h} n_i = O(h + 2^h r) = O(-\log(\varepsilon r) + 1/\varepsilon^d)$$

Running time

- only levels with $i \leq \left[-\log((\varepsilon/4)r)/\sqrt{d}\right] \leq -\left[\log((\varepsilon/4)r)\right] =: h \text{ considered}$
- cells further considered at depth *i*: $n_i = O\left(1 + (2^i r)^d\right)$

$$\sum_{i=0}^{h} n_i = O(h + 2^h r) = O(-\log(\varepsilon r) + 1/\varepsilon^d)$$
$$= O(\log(1/r) + 1/\varepsilon^d)$$

Running time

- only levels with $i \leq \left[-\log((\varepsilon/4)r)/\sqrt{d}\right] \leq -\left[\log((\varepsilon/4)r)\right] =: h \text{ considered}$
- cells further considered at depth *i*: $n_i = O\left(1 + (2^i r)^d\right)$

$$\sum_{i=0}^{h} n_i = O(h + 2^h r) = O(-\log(\varepsilon r) + 1/\varepsilon^d)$$
$$= O(\log(1/r) + 1/\varepsilon^d)$$

Alternative bound on *i*: $i < \log \Phi(P)$

Running time

- only levels with $i \leq \left[-\log((\varepsilon/4)r)/\sqrt{d}\right] \leq -\left[\log((\varepsilon/4)r)\right] =: h \text{ considered}$
- cells further considered at depth *i*: $n_i = O\left(1 + (2^i r)^d\right)$

$$\sum_{i=0}^{h} n_i = O(h + 2^h r) = O(-\log(\varepsilon r) + 1/\varepsilon^d)$$
$$= O(\log(1/r) + 1/\varepsilon^d)$$

Alternative bound on *i*: $i < \log \Phi(P)$

Summary:

A (1 + ε)-ANN query on a quadtree takes $O(1/\varepsilon^d + \log \Phi(P))$ time.

Running time

- only levels with $i \leq \left[-\log((\varepsilon/4)r)/\sqrt{d}\right] \leq -\left[\log((\varepsilon/4)r)\right] =: h \text{ considered}$
- cells further considered at depth *i*: $n_i = O\left(1 + (2^i r)^d\right)$

$$\sum_{i=0}^{h} n_i = O(h + 2^h r) = O(-\log(\varepsilon r) + 1/\varepsilon^d)$$
$$= O(\log(1/r) + 1/\varepsilon^d)$$

Alternative bound on *i*: $i < \log \Phi(P)$

Summary:

A (1 + ε)-ANN query on a quadtree takes $O(1/\varepsilon^d + \log \Phi(P))$ time.

How about unbounded spread?

Overview

- 1. Introduction
- 2. ANN with quadtree (bounded spread)
- 3. Why low-quality approximation helps for unbounded spread
- 4. Low-quality approximation

low-quality approximation ightarrow unbounded spread

Assume we can compute *p* that is 4*n*-ANN of *q*.

low-quality approximation ightarrow unbounded spread

Assume we can compute *p* that is 4*n*-ANN of *q*.

$$R := \|p - q\|, L := \lfloor \log R \rfloor$$

Algorithm

- 1. Compute 4*n*-approximation
- 2. Find cells of grid $G_{2^{L}}$ at distance $\leq R$ from q

3. Use algorithm for bounded spread (extended to compressed quadtrees) on these cells

low-quality approximation \rightarrow unbounded spread

Assume we can compute *p* that is 4*n*-ANN of *q*.

$$R := ||p - q||, L := \lfloor \log R \rfloor$$

Algorithm

- 1. Compute 4*n*-approximation
- 2. Find cells of grid $G_{2^{L}}$ at distance $\leq R$ from q

3. Use algorithm for bounded spread (extended to compressed quadtrees) on these cells

in short:

running time (without step 1) = $O(1/\varepsilon^2 + \log(R/r)) = O(1/\varepsilon^2 + \log n)$

Overview

- 1. Introduction
- 2. ANN with quadtree (bounded spread)
- 3. Why low-quality approximation helps for unbounded spread
- 4. Low-quality approximation:

ring separator tree shifting